

SCORE BY QUARTERS

| Team | 1st | 2nd | 3rd | 4th | Total |
|------------|-----|-----|-----|-----|-------|
| Fresno St. | 0 | 10 | 0 | 3 | 13 |
| UCLA | 3 | 3 | 7 | 7 | 20 |

SCORING SUMMARY

| Qtr | Time | Scoring Play | V-H |
|-----|-------|--|-------|
| 1st | 04:36 | UCLA - #94 M.Bhaghani 23 yd FG, 10-58, 03:30 | 0-3 |
| 2nd | 12:51 | UCLA - #94 M.Bhaghani 40 yd FG, 410, 01:11 | 0-6 |
| 2nd | 07:29 | FSU - #11 R.Sharpe 7 yd pass from #1 M.Keene (#46 D.Lynch kick), 14-76, 05:17 | 7-6 |
| 2nd | 00:00 | FSU - #46 D.Lynch 48 yd FG, 10-60, 01:18 | 10-6 |
| 3rd | 11:43 | UCLA - #25 T.Harden 5 yd rush (#94 M.Bhaghani kick), 4-56, 01:56 | 10-13 |
| 4th | 01:38 | UCLA - #7 J.Sturdivant 2 yd pass from #4 E.Garbers (#94 M.Bhaghani kick), 15-78, 06:14 | 10-20 |
| 4th | 00:31 | FSU - #46 D.Lynch 42 yd FG, 7-51, 01:07 | 13-20 |

TIME DETAILS

Kickoff time: 12:41 PM End of Game: 03:47 PM Total elapsed: 03:06

OFFICIALS

Referee: Greg Sujack Umpire: James Shaw III Linesman: Kristopher Loving Sr. Line judge: Rudy Studd Back judge: Josh Dascher Field judge: Raymond Daniel Side judge: Matt Kukar Center judge: Mike Stumberg Replay Official: Rick Nelson

WEATHER

Weather: Sunny 74 F Wind: South 3 mph





FRESNO ST.

| RUSHING | | | No. | Gain | L | oss | Ne | et | TD | L | g | Avg |
|---------------------|------|------|-----|------|---|-------|----|-----|-----|------|-----|------|
| Bryson Donelson | | | 6 | 41 | | 0 | 41 | 1 | 0 | 2 | 24 | 6.8 |
| Mac Dalena | | | 1 | 20 | | 0 | 20 |) | 0 | 2 | 20 | 20.0 |
| Johnathan Arceneaux | | | 1 | 7 | | 0 | 7 | | 0 | | 7 | 7.0 |
| Elijah Gilliam | | | 1 | 1 | | 0 | 1 | | 0 | | 1 | 1.0 |
| Jake Tarwater | | | 1 | 1 | | 0 | 1 | | 0 | | 1 | 1.0 |
| Mikey Keene | | | 3 | 2 | | 10 | -8 | 3 | 0 | | 2 | -2.7 |
| | Tota | ls: | 13 | 72 | | 10 | 62 | 2 | 0 | 2 | 24 | 4.8 |
| PASSING | | | C- | A-I | 1 | Yds | Т | כ | Lo | ong | 9 | Sack |
| Mikey Keene | | | 30- | 43-0 | | 219 | 1 | | 3 | 38 | | 2 |
| Joshua Wood | | | 0- | 1-0 | | 0 | 0 |) | | 0 | | 0 |
| TEAM | | | 0- | 1-0 | | 0 | 0 |) | | 0 | | 0 |
| | Tot | als: | 30- | 45-0 | | 219 | 1 | | (r) | 38 | | 2 |
| RECEIVING | | | TAF | No | | Yard | s | YA | C | TD |) | Long |
| Bryson Donelson | | | 10 | 9 | | 44 | | 5 | 3 | 0 | | 11 |
| Mac Dalena | | | 9 | 7 | | 47 | | 9 | 9 | 0 | | 21 |
| Raylen Sharpe | | | 7 | 4 | | 35 | | З | 3 | 1 | | 14 |
| Jalen Moss | | | 8 | 4 | | 14 | | 1 | 8 | 0 | | 5 |
| Richie Anderson | | | 2 | 2 | | 23 | | 2 | 4 | 0 | | 15 |
| Elijah Gilliam | | | 2 | 2 | | 8 | | 1 | 2 | 0 | | 6 |
| Chedon James | | | 2 | 1 | | 38 | | 1 | 9 | 0 | | 38 |
| Jake Tarwater | | | 1 | 1 | | 10 | | 4 | 1 | 0 | | 10 |
| Tim Grear Jr. | | | 1 | 0 | | 0 | | C |) | 0 | | 0 |
| Johnathan Arceneaux | | | 1 | 0 | | 0 | | C |) | 0 | | 0 |
| | Tot | als: | 43 | 30 |) | 219 |) | 14 | 12 | 1 | | 38 |
| PUNTING | | | No. | Yd | s | Avg | L | _or | ng | In | 20 | тв |
| Clay Lawrence | | | 7 | 284 | 4 | 40.6 | ; | 49 | Э | 1 | | 0 |
| | Tot | als: | 7 | 284 | 4 | 40.6 | 5 | 49 | | 1 | | 0 |
| RETURNS | | Pur | - | | K | Cicko | | | | Inte | | • |
| | No | Yd | | | - | Yds | L | | No | Y | ′ds | Lg |
| Jalen Moss | 1 | 7 | 7 | 3 | | 42 | 18 | 8 | 0 | | 0 | 0 |
| Totals: | 1 | 7 | 7 | 3 | | 42 | 18 | 8 | 0 | | 0 | 0 |

| FIELD GOALS | Qtr | Tim | e | Dist | R | esult |
|--------------------------|---------|----------|---------|--------|----|----------|
| Dylan Lynch | 2nd | 00:0 | 00 | 48 | G | OOD |
| Dylan Lynch | 4th | 00:3 | 31 | 42 | G | OOD |
| KICKOFFS | No. | Yard | S | Avg | тв | OB |
| Dylan Lynch | 2 | 130 | | 65.0 | 1 | 0 |
| ALL-PURPOSE | Rush | Rcv | KR | PR | IR | Total |
| Bryson Donelson | 41 | 44 | 0 | 0 | 0 | 85 |
| | | | | | | |
| Mac Dalena | 20 | 47 | 0 | 0 | 0 | 67 |
| Mac Dalena Jalen Moss | 20 0 | 47 14 | 0 42 | 0 7 | 0 | 67 63 |

FUMBLES

Fresno St. - Jalen Moss 1-1, Mac Dalena 1-0

UCLA - Moliki Matavao 1-0

UCLA

| RUSHING | No. | Gain | Loss | Net | TD | Lg | Avg |
|------------------|-----|------|------|-----|----|----|------|
| Anthony Frias II | 13 | 43 | 0 | 43 | 0 | 8 | 3.3 |
| T.J. Harden | 4 | 23 | 0 | 23 | 1 | 7 | 5.8 |
| Keegan Jones | 7 | 12 | 4 | 8 | 0 | 4 | 1.1 |
| Ethan Garbers | 7 | 20 | 18 | 2 | 0 | 9 | 0.3 |
| TEAM | 1 | 0 | 2 | -2 | 0 | 0 | -2.0 |
| Totals: | 32 | 98 | 24 | 74 | 1 | 9 | 2.3 |

| PASSING | C-A-I | Yds | TD | Long | Sack |
|---------------|---------|-----|----|------|------|
| Ethan Garbers | 26-40-0 | 289 | 1 | 35 | 3 |
| Totals: | 26-40-0 | 289 | 1 | 35 | 3 |

| RECEIVING | | | TAR | No. | Yards | YA | C | TD | Long |
|--|--------|---------|---|---|--|---|--------------------------|-------------------------------------|---|
| Moliki Matavao | | | 11 | 8 | 120 | 6 | 6 | 0 | 35 |
| Kwazi Gilmer | | | 9 | 6 | 54 | 4 | | 0 | 17 |
| Titus Mokiao-Atimalala | | | 4 | 3 | 45 | 2 | 1 | 0 | 28 |
| Logan Loya | | | 4 | 2 | 40 | 2 | 0 | 0 | 21 |
| Anthony Frias II | | | 2 | 2 | 18 | 1(| 6 | 0 | 14 |
| J.Michael Sturdivant | | | 4 | 2 | 4 | 0 |) | 1 | 2 |
| T.J. Harden | | | 3 | 2 | -5 | 6 | 5 | 0 | 3 |
| Jack Pedersen | | | 1 | 1 | 13 | 3 | ; | 0 | 13 |
| Michael Churich | | | 1 | 0 | 0 | C |) | 0 | 0 |
| Leo Kemp | | | 1 | 0 | 0 | 0 |) | 0 | 0 |
| | Tot | als: | 40 | 26 | 289 | 13 | 6 | 1 | 35 |
| PUNTING | | | No. | Yds | Avg | Lor | ng | In20 | TB |
| Brody Richter | | | 5 | 244 | 48.8 | 61 | I | 3 | 2 |
| | Tot | als: | 5 | 244 | | | I I | 3 | 2 |
| RETURNS | | Pun | t | Kickof | | | | ntere | cept |
| | No | Yds | s Lg | No | Yds | Lg | No | Yd | s Lg |
| Logan Loya | 1 | -1 | 0 | 0 | 0 | 0 | 0 | 0 | 0 |
| Kaaran lanaa | | | | | | | | | |
| Keegan Jones | 0 | 0 | 0 | 1 | 34 | 34 | 0 | 0 | 0 |
| Totals: | 0 1 | 0 -1 | 0 0 | 1 1 | 34 34 | 34 34 | 0 0 | 0 0 | - |
| Ĵ | - | - | _ | 1 | | | 0 | 0 | - |
| Totals: | - | - | 0 | 1 T | 34 | 34 | 0 st | 0 Re | 0 |
| Totals: FIELD GOALS | - | - | 0 Qtr | 1 T | 34 ime | 34 Dis | 0 st | 0 Re G(| 0 esult |
| Totals: FIELD GOALS Mateen Bhaghani | - | - | 0 Qtr 1st | 1 T 0 | 34 ime 4:36 | 34 Dis 23 | 0 st 3 | 0 Re G(| 0 esult |
| Totals: FIELD GOALS Mateen Bhaghani Mateen Bhaghani | - | - | 0 Qtr 1st 2nd | 1 7 0 1 Ya | 34 ime 4:36 2:51 | 34 Dis 23 40 | 0 st | 0 Re G(| 0 esult DOD DOD |
| Totals: FIELD GOALS Mateen Bhaghani Mateen Bhaghani KICKOFFS | - | - | 0 Qtr 1st 2nd No. | 1 1 0 1 1 Ya 3 | 34 ime 4:36 2:51 rds 15 | 34 Dis 23 40 Avg | 0 st 3) | 0 Re G(G(TB | 0 esult DOD DOD OB |
| Totals: FIELD GOALS Mateen Bhaghani Mateen Bhaghani KICKOFFS Mateen Bhaghani | - | - | 0 Qtr 1st 2nd No. 5 | 1 1 0 1 1 Ya 3 | 34 ime 4:36 2:51 rds 15 v KR | 34 Dis 23 40 Avg 63.0 | 0 st 3) 7 | 0 Re G(TB 2 | 0 esult COD COD OB 0 |
| Totals: FIELD GOALS Mateen Bhaghani Mateen Bhaghani KICKOFFS Mateen Bhaghani ALL-PURPOSE | - | - | 0 Qtr 1st 2nd No. 5 Rush | 1 1 0 1 Ya 3 Rc | 34 ime 4:36 2:51 rds 15 v KR 0 0 | 34 Dis 23 40 Avg 63.0 PF | 0 st 3) 7 | 0 Re G(TB 2 IR | 0 esult COD COD OD OD OD OB 0 Total |
| Totals: FIELD GOALS Mateen Bhaghani Mateen Bhaghani KICKOFFS Mateen Bhaghani ALL-PURPOSE Moliki Matavao | - | - | 0 Qtr 1st 2nd No. 5 Rush 0 | 1 1 1 1 1 1 1 1 1 12 | 34 ime 4:36 2:51 rds 15 v KR 0 0 3 0 | 34 Dis 23 40 Avg 63.0 PF 0 | 0 st 3) 7 | 0 Re G(TB 2 IR 0 | 0 esult DOD DOD OOD OOD OOD OOD OOD Total 120 |





| FULL GAME | FSU | UCLA |
|--------------------------------|---------|---------|
| FIRST DOWNS | 15 | 20 |
| Rushing | 2 | 3 |
| Passing | 10 | 16 |
| Penalty | 3 | 1 |
| NET YARDS RUSHING | 62 | 74 |
| Rushing Attempts | 13 | 32 |
| Average Per Rush | 4.8 | 2.3 |
| Rushing Touchdowns | 0 | 1 |
| Yards Gained Rushing | 72 | 98 |
| Yards Lost Rushing | 10 | 24 |
| NET YARDS PASSING | 219 | 289 |
| Completions-Attempts-Int | 30-45-0 | 26-40-0 |
| Average Per Attempt | 4.9 | 7.2 |
| Average Per Completion | 7.3 | 11.1 |
| Passing Touchdowns | 1 | 1 |
| TOTAL OFFENSE YARDS | 281 | 363 |
| Total offense plays | 58 | 72 |
| Average Gain Per Play | 4.8 | 5.0 |
| Fumbles: Number-Lost | 2-1 | 1-0 |
| Penalties: Number-Yards | 6-50 | 8-70 |
| PUNTS-YARDS | 7-284 | 5-244 |
| Average Yards Per Punt | 40.6 | 48.8 |
| Net Yards Per Punt | 40.7 | 39.4 |
| Inside 20 | 1 | 3 |
| 50+ Yards | 0 | 2 |
| Touchbacks | 0 | 2 |
| Fair catch | 6 | 2 |
| KICKOFF-YARDS | 2-130 | 5-315 |
| Average Yards Per Kickoff | 65.0 | 63.0 |
| Net Yards Per Kickoff | 35.5 | 44.6 |
| Touchbacks | 1 | 2 |
| Fair Catch Yards | 0 | 0 |
| Punt returns: Number-Yards-TD | 1-7-0 | 11-0 |
| Average Per Return | 7.0 | -1.0 |
| Kickoff returns: Number-Yds-TD | 3-42-0 | 1-34-0 |
| Average Per Return | 14.0 | 34.0 |
| Interceptions: Number-Yds-TD | 0-0-0 | 0-0-0 |
| Fumble Returns: Number-Yds-TD | 0-0-0 | 0-0-0 |
| Miscellaneous Yards | 0 | 0 |
| Possession Time | 22:46 | 37:14 |
| 1st Quarter | 03:55 | 11:05 |
| 2nd Quarter | 07:57 | 07:03 |
| 3rd Quarter | 05:58 | 09:02 |
| 4th Quarter | 04:56 | 10:04 |
| Third-Down Conversions | 5-14 | 8-16 |
| Fourth-Down Conversions | 1-2 | 0-1 |
| Red-Zone Scores-Chances | 1-1 | 4-5 |
| Touchdowns | 1 | 2 |
| Field goals | 0 | 2 |
| Sacks By: Number-Yards | 3-18 | 2-10 |
| PAT Kicks | 1-1 | 2-2 |
| 2Pts Conversions | 0-0 | 0-0 |
| Field Goals | 2-2 | 2-2 |
| Points off Turnover | 0 | 3 |





FULL GAME FRESNO ST.

| # | Name | | Solo | Ast | Total | Sacks-Yds | TFL-Yds | FF | FR-Yds | Int-Yds | BrUp | Blks | QBH |
|----|---------------------|-------|------|-----|-------|-----------|---------|----|--------|---------|------|------|-----|
| 3 | Al'zillion Hamilton | | 7 | 3 | 10 | 0.0-0 | 1.5-7 | 1 | 0-0 | 0-0 | 1 | 0 | 0 |
| 32 | Dean Clark | | 6 | 4 | 10 | 1.0-7 | 1.0-7 | 0 | 0-0 | 0-0 | 0 | 0 | 0 |
| 7 | Phoenix Jackson | | 4 | 4 | 8 | 1.0-10 | 1.0-10 | 0 | 0-0 | 0-0 | 2 | 0 | 0 |
| 8 | Tuasivi Nomura | | 4 | 3 | 7 | 0.0-0 | 0.0-0 | 0 | 0-0 | 0-0 | 1 | 0 | 0 |
| 0 | Korey Foreman | | 4 | 2 | 6 | 0.0-0 | 0.0-0 | 0 | 0-0 | 0-0 | 0 | 0 | 1 |
| 15 | Julian Neal | | 4 | 1 | 5 | 0.0-0 | 1.0-1 | 0 | 0-0 | 0-0 | 0 | 0 | 0 |
| 11 | Jayden Davis | | 4 | 0 | 4 | 0.0-0 | 0.0-0 | 0 | 0-0 | 0-0 | 1 | 0 | 0 |
| 9 | Malachi Langley | | 2 | 2 | 4 | 0.0-0 | 0.0-0 | 0 | 0-0 | 0-0 | 0 | 0 | 0 |
| 92 | Gavriel Lightfoot | | 1 | 3 | 4 | 0.0-0 | 0.0-0 | 0 | 0-0 | 0-0 | 0 | 0 | 0 |
| 5 | Devo Bridges | | 1 | 2 | 3 | 0.5-0 | 1.0-4 | 0 | 0-0 | 0-0 | 0 | 0 | 0 |
| 23 | Jacob Holmes | | 0 | 3 | 3 | 0.5-1 | 0.5-1 | 0 | 0-0 | 0-0 | 0 | 0 | 0 |
| 97 | Jahzon Jacks | | 1 | 1 | 2 | 0.0-0 | 0.0-0 | 0 | 0-0 | 0-0 | 0 | 0 | 0 |
| 10 | Kosi Agina | | 1 | 1 | 2 | 0.0-0 | 0.0-0 | 0 | 0-0 | 0-0 | 0 | 0 | 0 |
| 46 | Dylan Lynch | | 1 | 0 | 1 | 0.0-0 | 0.0-0 | 0 | 0-0 | 0-0 | 0 | 0 | 0 |
| 4 | RL Miller | | 1 | 0 | 1 | 0.0-0 | 0.0-0 | 0 | 0-0 | 0-0 | 0 | 0 | 0 |
| 17 | Jakari Embry | | 1 | 0 | 1 | 0.0-0 | 0.0-0 | 0 | 0-0 | 0-0 | 0 | 0 | 0 |
| 29 | Jaden Carrillo | | 0 | 1 | 1 | 0.0-0 | 0.0-0 | 0 | 0-0 | 0-0 | 0 | 0 | 0 |
| | Т | otals | 42 | 30 | 72 | 3.0-18 | 6.0-30 | 1 | 0-0 | 0-0 | 5 | 0 | 1 |

UCLA

| # | Name | Solo | Ast | Total | Sacks-Yds | TFL-Yds | FF | FR-Yds | Int-Yds | BrUp | Blks | QBH |
|----|-------------------------|------|-----|-------|-----------|---------|----|--------|---------|------|------|-----|
| 49 | Carson Schwesinger | 11 | 4 | 15 | 1.0-7 | 1.0-7 | 0 | 0-0 | 0-0 | 1 | 0 | 1 |
| 20 | Kain Medrano | 7 | 1 | 8 | 1.0-3 | 3.0-6 | 0 | 0-0 | 0-0 | 1 | 0 | 1 |
| 9 | Kaylin Moore | 4 | 0 | 4 | 0.0-0 | 0.0-0 | 0 | 0-0 | 0-0 | 1 | 0 | 0 |
| 17 | Jalen Woods | 3 | 1 | 4 | 0.0-0 | 0.0-0 | 0 | 0-0 | 0-0 | 1 | 0 | 0 |
| 7 | K.J. Wallace | 3 | 0 | 3 | 0.0-0 | 0.0-0 | 0 | 0-0 | 0-0 | 2 | 0 | 0 |
| 6 | Jaylin Davies | 1 | 2 | 3 | 0.0-0 | 0.0-0 | 0 | 0-0 | 0-0 | 0 | 0 | 0 |
| 11 | Ramon Henderson | 2 | 0 | 2 | 0.0-0 | 0.0-0 | 1 | 0-0 | 0-0 | 0 | 0 | 0 |
| 30 | Joseph Vaughn | 2 | 0 | 2 | 0.0-0 | 0.0-0 | 0 | 0-0 | 0-0 | 0 | 0 | 0 |
| 44 | Devin Aupiu | 1 | 0 | 1 | 0.0-0 | 0.0-0 | 0 | 0-0 | 0-0 | 0 | 0 | 0 |
| 47 | Wyatt Mosier | 1 | 0 | 1 | 0.0-0 | 0.0-0 | 0 | 0-0 | 0-0 | 0 | 0 | 0 |
| 46 | Travis Drosos | 1 | 0 | 1 | 0.0-0 | 0.0-0 | 1 | 0-0 | 0-0 | 0 | 0 | 0 |
| 23 | Anthony Adkins | 1 | 0 | 1 | 0.0-0 | 0.0-0 | 0 | 0-0 | 0-0 | 0 | 0 | 0 |
| 55 | A.J. Fuimaono | 1 | 0 | 1 | 0.0-0 | 0.0-0 | 0 | 0-0 | 0-0 | 0 | 0 | 0 |
| 4 | Bryan Addison | 1 | 0 | 1 | 0.0-0 | 0.0-0 | 0 | 0-0 | 0-0 | 1 | 0 | 0 |
| 83 | Russell Weir | 1 | 0 | 1 | 0.0-0 | 0.0-0 | 0 | 0-0 | 0-0 | 0 | 0 | 0 |
| 15 | Drew Tuazama | 1 | 0 | 1 | 0.0-0 | 0.0-0 | 0 | 0-0 | 0-0 | 0 | 0 | 0 |
| 93 | Jay Toia | 0 | 1 | 1 | 0.0-0 | 0.0-0 | 0 | 0-0 | 0-0 | 0 | 0 | 0 |
| 95 | Sitiveni Havili Kaufusi | 0 | 1 | 1 | 0.0-0 | 0.0-0 | 0 | 0-0 | 0-0 | 0 | 0 | 0 |
| 18 | Jadyn Marshall | 0 | 0 | 0 | 0.0-0 | 0.0-0 | 0 | 1-0 | 0-0 | 0 | 0 | 0 |
| | Totals | 41 | 10 | 51 | 2.0-10 | 4.0-13 | 2 | 1-0 | 0-0 | 7 | 0 | 2 |





EDECNIO CT

| FRESN | O ST. | | UCLA | | |
|-------|-------|----------------------|------|----|-------------------------|
| Pos | ## | OFFENSE | Pos | ## | OFFENSE |
| WR | 0 | Dalena, Mac | WR | 2 | Mokiao-Atimalala, Titus |
| QB | 1 | Keene, Mikey | RB | 25 | Harden, T.J. |
| WR | 11 | Sharpe, Raylen | WR | 3 | Gilmer, Kwazi |
| WR | 18 | Moss, Jalen | QB | 4 | Garbers, Ethan |
| RB | 26 | Donelson, Bryson | OL | 54 | Carlin, Josh |
| OL | 51 | Vavao, Mose | OL | 64 | Yoon, Sam |
| OL | 69 | Spomer, Jacob | OL | 67 | Mahe, Yutaka |
| OL | 72 | Fonua, Edward | WR | 7 | Sturdivant, J.Michael |
| OL | 75 | Nelson, Braylen | OL | 72 | DiGiorgio, Garrett |
| OL | 77 | Penright, Toreon | OL | 74 | Holstege, Spencer |
| TE | 88 | Anderson, Richie | TE | 88 | Matavao, Moliki |
| Pos | ## | DEFENSE | Pos | ## | DEFENSE |
| DL | 0 | Foreman, Korey | DB | 11 | Henderson, Ramon |
| DB | 11 | Davis, Jayden | LB | 2 | Oladejo, Oluwafemi |
| DB | 15 | Neal, Julian | LB | 20 | Medrano, Kain |
| DB | 17 | Embry, Jakari | DB | 3 | Kirkwood, Devin |
| DB | 3 | Hamilton, Al'zillion | DB | 4 | Addison, Bryan |
| DB | 32 | Clark, Dean | DL | 44 | Aupiu, Devin |
| DB | 37 | Wilson, Ryan | LB | 49 | Schwesinger, Carson |
| DE | 5 | Bridges, Devo | DB | 7 | Wallace, K.J. |
| LB | 7 | Jackson, Phoenix | DB | 9 | Moore, Kaylin |
| DL | 92 | Lightfoot, Gavriel | DL | 92 | Taupaki, Siale |
| DL | 97 | Jacks, Jahzon | DL | 93 | Toia, Jay |

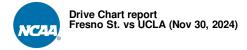
Fresno St.

10-Agina, Kosi, 15-Ravare, Lyndon, 16-Ashley, Ah'Marion, 17-Beachem, Kamron, 19-Branham, Zeke, 22-Bracha, Camryn, 23-Holmes, Jacob, 25-Johnson, Justin, 26-Thomas, Tim, 27-Grimes, Gerayas, 29-Carrillo, Jaden, 29-Arceneaux, Johnathan, 3-Wood, Joshua, 31-Harris, Kiontre, 33-Thompson, Makei, 33-Gilliam, Elijah, 4-Miller, RL, 4-James, Chedon, 41-Verdugo, Nick, 42-Mello, Tyler, 44-Laffitte, Deijon, 46-Lynch, Dylan, 49-Lawrence, Clay, 52-Brown, Wesley, 53-Scheidt, Steven, 54-Noa, Sione, 6-Grear Jr., Tim, 76-Ugwu, Kingsley, 78-Velez, Osmar, 8-Nomura, Tuasivi, 86-Boust, Jake, 87-Tarwater, Jake, 89-Lium, Brock, 9-Langley, Malachi, 91-Asiata, Auckland, 98-Baumgartner, Kavika

UCLA

12-Benjamin, Jamir, 15-Tuazama, Drew, 17-Woods, Jalen, 17-Loya, Logan, 18-Marshall, Jadyn, 20-Jones, Cameron, 21-Staples, Ezavier, 22-Jones, Keegan, 23-Adkins, Anthony, 27-Carlson, Isaiah, 28-Pedersen, Jack, 29-Thomas, Evan, 29-Frias II, Anthony, 30-Vaughn, Joseph, 33-Lee, Ty, 36-Swift, Joshua, 45-Barry, Chase, 46-Drosos, Travis, 47-Mosier, Wyatt, 49-Kemp, Leo, 50-Abdul-Wahab, Salem, 55-Fuimaono, A.J., 6-Davies, Jaylin, 82-Summa, Sam, 83-Weir, Russell, 85-Gray, Grant, 87-Pierre, Bryce, 88-Buckey, Grant, 89-Churich, Michael, 91-Richter, Brody, 94-Seye, Cherif, 94-Bhaghani, Mateen, 95-Havili Kaufusi, Sitiveni, 96-Acheampong, Collins, 97-Busic, Jacob, 98-Schuermann, Luke





FRESNO ST.

| | | | Drive Sta | arted | | | Driv | e Ended | | Cons | umed |
|-------------|--------------|-------|-----------|----------|-------|-------|-------|---------|-------------|----------|-------|
| Team | Qtr | Spot | Time | Obtained | S | Spot | Time | | How lost | PI - Yds | ТОР |
| FSU | 1st | FSU08 | 09:47 | Punt | FS | SU29 | 08:06 | | Punt | 4 - 21 | 01:41 |
| FSU | | FSU14 | 04:31 | Kickoff | FS | SU23 | 02:22 | | Punt | 3 - 9 | 02:09 |
| FSU | 2nd | FSU24 | 12:46 | Kickoff | UC | CLA00 | 07:29 | | *TOUCHDOWN | 14 - 76 | 05:17 |
| FSU | | FSU20 | 03:45 | Punt | FS | SU29 | 02:28 | | Punt | 4 - 9 | 01:17 |
| FSU | | FSU10 | 01:18 | Punt | UC | CLA30 | 00:00 | | *FIELD GOAL | 10 - 60 | 01:18 |
| FSU | 3rd | FSU14 | 14:57 | Kickoff | FS | SU14 | 13:39 | | Punt | 3 - 0 | 01:18 |
| FSU | | FSU25 | 11:43 | Kickoff | FS | SU44 | 08:31 | | Punt | 6 - 19 | 03:12 |
| FSU | | FSU09 | 01:25 | Downs | UC | CLA48 | 12:40 | | Punt | 6 - 43 | 03:45 |
| FSU | 4th | FSU20 | 09:21 | Punt | FS | SU28 | 07:52 | | Punt | 3 - 8 | 01:29 |
| FSU | | FSU25 | 01:38 | Kickoff | UC | CLA24 | 00:31 | | *FIELD GOAL | 7 - 51 | 01:07 |
| Fresno St. | | | | Q1 | Q2 | Q3 | | Q4 | H1 | H2 | Total |
| Time of po | ssession | | | 03:55 | 07:57 | 05:58 | | 04:56 | 11:52 | 10:54 | 22:46 |
| 3rd down c | onversions | ; | | 0-2 | 3-6 | 2-5 | | 0-1 | 3-8 | 2-6 | 5-14 |
| Average fie | eld position | | | FSU11 | FSU18 | FSU16 | i | FSU23 | FSU15 | FSU19 | FSU17 |
| 4th down c | onversions | ; | | 0-0 | 1-2 | 0-0 | | 0-0 | 1-2 | 0-0 | 1-2 |

UCLA

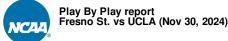
| | | | Drive Started | | | Drive Ende | d | Cons | umed |
|------------------------|------------|--------|---------------|----------|--------|------------|-------------------|----------|--------|
| Team | Qtr | Spot | Time | Obtained | Spot | Time | How lost | PI - Yds | TOP |
| UCLA | 1st | UCLA24 | 14:50 | Kickoff | FSU46 | 09:47 | Punt | 7 - 30 | 05:03 |
| UCLA | | UCLA38 | 08:06 | Punt | FSU04 | 04:36 | *FIELD GOAL | 10 - 58 | 03:30 |
| UCLA | | UCLA40 | 02:22 | Punt | UCLA46 | 14:02 | Punt | 6 - 6 | 03:20 |
| UCLA | 2nd | FSU12 | 14:02 | Punt | FSU22 | 12:51 | *FIELD GOAL | 410 | 01:11 |
| UCLA | | UCLA25 | 07:29 | Kickoff | FSU46 | 03:45 | Punt | 6 - 29 | 03:44 |
| UCLA | | UCLA24 | 02:28 | Punt | UCLA40 | 01:18 | Punt | 5 - 16 | 01:10 |
| UCLA | 3rd | UCLA44 | 13:39 | Punt | FSU00 | 11:43 | *TOUCHDOWN | 4 - 56 | 01:56 |
| UCLA | | UCLA25 | 08:31 | Punt | FSU09 | 01:25 | Downs | 11 - 66 | 07:06 |
| UCLA | 4th | UCLA08 | 12:40 | Punt | UCLA39 | 09:21 | Punt | 5 - 31 | 03:19 |
| UCLA | | UCLA22 | 07:52 | Punt | FSU00 | 01:38 | *TOUCHDOWN | 15 - 78 | 06:14 |
| UCLA | | FSU47 | 00:31 | Kickoff | FSU49 | 00:00 | End of half | 12 | 00:31 |
| UCLA | | | Q1 | Q2 | Q3 | Q4 | H1 | H2 | Total |
| Time of po | ssession | | 11:05 | 07:03 | 09:02 | 10:04 | 18:08 | 19:06 | 37:14 |
| 3rd down c | onversions | | 3-6 | 1-4 | 1-2 | 3-4 | 4-10 | 4-6 | 8-16 |
| Average field position | | | UCLA34 | UCLA46 | UCLA35 | UCLA28 | UCLA40 | UCLA30 | UCLA36 |
| 4th down c | onversions | | 0-0 | 0-0 | 0-1 | 0-0 | 0-0 | 0-1 | 0-1 |





| | | | Drive Starte | d | | Drive E | nded | Consur | ned |
|------|-----|--------|--------------|----------|--------|---------|-------------------|----------|-------|
| Team | Qtr | Spot | Time | Obtained | Spot | Time | How lost | PI - Yds | TOP |
| UCLA | 1st | UCLA24 | 14:50 | Kickoff | FSU46 | 09:47 | Punt | 7 - 30 | 05:03 |
| FSU | | FSU08 | 09:47 | Punt | FSU29 | 08:06 | Punt | 4 - 21 | 01:41 |
| UCLA | | UCLA38 | 08:06 | Punt | FSU04 | 04:36 | *FIELD GOAL | 10 - 58 | 03:30 |
| FSU | | FSU14 | 04:31 | Kickoff | FSU23 | 02:22 | Punt | 3 - 9 | 02:09 |
| UCLA | | UCLA40 | 02:22 | Punt | UCLA46 | 14:02 | Punt | 6 - 6 | 03:20 |
| UCLA | 2nd | FSU12 | 14:02 | Punt | FSU22 | 12:51 | *FIELD GOAL | 410 | 01:11 |
| FSU | | FSU24 | 12:46 | Kickoff | UCLA00 | 07:29 | *TOUCHDOWN | 14 - 76 | 05:17 |
| UCLA | | UCLA25 | 07:29 | Kickoff | FSU46 | 03:45 | Punt | 6 - 29 | 03:44 |
| FSU | | FSU20 | 03:45 | Punt | FSU29 | 02:28 | Punt | 4 - 9 | 01:17 |
| UCLA | | UCLA24 | 02:28 | Punt | UCLA40 | 01:18 | Punt | 5 - 16 | 01:10 |
| FSU | | FSU10 | 01:18 | Punt | UCLA30 | 00:00 | *FIELD GOAL | 10 - 60 | 01:18 |
| FSU | 3rd | FSU14 | 14:57 | Kickoff | FSU14 | 13:39 | Punt | 3 - 0 | 01:18 |
| UCLA | | UCLA44 | 13:39 | Punt | FSU00 | 11:43 | *TOUCHDOWN | 4 - 56 | 01:56 |
| FSU | | FSU25 | 11:43 | Kickoff | FSU44 | 08:31 | Punt | 6 - 19 | 03:12 |
| UCLA | | UCLA25 | 08:31 | Punt | FSU09 | 01:25 | Downs | 11 - 66 | 07:06 |
| FSU | | FSU09 | 01:25 | Downs | UCLA48 | 12:40 | Punt | 6 - 43 | 03:45 |
| UCLA | 4th | UCLA08 | 12:40 | Punt | UCLA39 | 09:21 | Punt | 5 - 31 | 03:19 |
| FSU | | FSU20 | 09:21 | Punt | FSU28 | 07:52 | Punt | 3 - 8 | 01:29 |
| UCLA | | UCLA22 | 07:52 | Punt | FSU00 | 01:38 | *TOUCHDOWN | 15 - 78 | 06:14 |
| FSU | | FSU25 | 01:38 | Kickoff | UCLA24 | 00:31 | *FIELD GOAL | 7 - 51 | 01:07 |
| UCLA | | FSU47 | 00:31 | Kickoff | FSU49 | 00:00 | End of half | 12 | 00:31 |





1st Quarter

UCLA wins toss and will receive; FSU will defend North end-zone. (15:00) #46 D.Lynch kickoff 65 yards to the UCLA00 #22 K.Jones return 34 yards to the UCLA34 (#46 D.Lynch) PENALTY UCLA Holding (#33 T.Lee) 10 yards from UCLA34 to UCLA24. UCLA drive starts at 14:50 1-10 UCLA24 (14:49) Shotgun #25 T.Harden rush middle for 6 yards gain to the UCLA30 (#92 G.Lightfoot). UCLA30 (14:14) Shotgun #4 E.Garbers pass complete short middle to #7 J.Sturdivant caught at UCLA32, for 2 yards to the UCLA32 2-4 #97 J.Jacks) 3-2 UCLA32 PENALTY UCLA False Start (#88 M.Matavao) 5 yards from UCLA32 to UCLA27. NO PLAY. P1 UCLA27 (13:15) Shotgun #4 E.Garbers pass complete short middle to #17 L.Loya caught at UCLA34, for 19 yards to the UCLA46 3-7 (#11 J.Davis), 1ST DOWN. 1-10 UCLA46 (12:36) Shotgun #4 E.Garbers pass complete short middle to #88 M.Matavao caught at FSU46, for 11 yards to the FSU43 P2 (#11 J.Davis), 1ST DOWN. 1-10 FSU43 PENALTY UCLA False Start (#72 G.DiGiorgio) 5 yards from FSU43 to FSU48. NO PLAY. 1-15 FSU48 (11:34) Shotgun #4 E.Garbers rush right for 3 yards gain to the FSU45 (#7 P.Jackson), out of bounds. (11:02) Shotgun #22 K.Jones rush middle for 4 yards gain to the FSU41 (#9 M.Langley; #97 J.Jacks). 2-12 FSU45 FSU41 PENALTY UCLA False Start (#67 Y.Mahe) 5 yards from FSU41 to FSU46. NO PLAY 3-8 3-13 FSU46 (10:00) Shotgun #4 E.Garbers pass incomplete short left to #3 K.Gilmer thrown to FSU32 broken up by #7 P.Jackson. 4-13 FSU46 (09:55) #91 B.Richter punt 38 yards to the FSU08 fair catch by #18 J.Moss at FSU08. 7 plays, 30 yards, 05:03 Fresno St. drive starts at 09:47 1-10 FSU08 (09:46) No Huddle-Shotgun #1 M.Keene pass complete short left to #18 J.Moss caught at FSU04, for 3 yards to the X1 FSU11 (#44 D.Aupiu) PENALTY UCLA Face Mask (#2 O.Oladejo) 15 yards from FSU11 to FSU26, 1ST DOWN. 1-10 FSU26 (09:28) No Huddle-Shotgun #1 M.Keene pass complete short left to #26 B.Donelson caught at FSU25, for 1 yard to the FSU27 (#9 K.Moore), out of bounds. (08:59) No Huddle-Shotgun #26 B.Donelson rush middle for 2 yards gain to the FSU29 (#49 C.Schwesinger). 2-9 FSU27 FSU29 (08:19) No Huddle-Shotgun #1 M.Keene pass incomplete short middle to #11 R.Sharpe thrown to FSU38. 3-7 4-7 FSU29 (08:12) #49 C.Lawrence punt 33 yards to the UCLA38 fair catch by #17 L.Loya at UCLA38. 4 plays, 21 yards, 01:41 UCLA drive starts at 08:06 1-10 UCLA38 (08:05) Shotgun #22 K.Jones rush middle for 4 yards gain to the UCLA42 (#7 P.Jackson). (07:26) Shotgun #4 E.Garbers pass incomplete short middle to #89 M.Churich thrown to FSU45 broken up by #7 2-6 UCLA42 P.Jackson. UCLA42 (07:20) Shotgun #4 E.Garbers pass complete short left to #88 M.Matavao caught at FSU48, for 13 yards to the FSU45 P3 3-6 (#32 D.Clark), out of bounds, 1ST DOWN. 1-10 FSU45 (06:55) Shotgun #4 E.Garbers pass incomplete short left to #2 T.Mokiao-Atimalala thrown to FSU31. (06:51) Shotgun #4 E.Garbers pass complete short right to #2 T.Mokiao-Atimalala caught at FSU35, for 10 yards to the 2-10 FSU45 P4 FSU35 (#3 A.Hamilton), 1ST DOWN. 1-10 FSU35 (06:05) Shotgun #4 E.Garbers pass complete short left to #88 M.Matavao caught at FSU18, for 26 yards to the FSU09 P5 fumbled by #88 M.Matavao at FSU09 forced by #3 A.Hamilton, out of bounds at FSU09, 1ST DOWN. FSU09 (05:13) Shotgun #25 T.Harden rush middle for 5 yards gain to the FSU04 (#0 K.Foreman). 1-G 2-G FSU04 (04:43) Shotgun #4 E.Garbers pass incomplete short right to #3 K.Gilmer thrown to FSU00. (04:41) Shotgun #4 E.Garbers pass incomplete short left to #25 T.Harden thrown to FSU04. 3-G FSU04 FSU04 (04:37) #94 M.Bhaghani field goal attempt from 23 yards GOOD (H: #45 C.Barry, LS: #50 S.Abdul-Wahab), clock 04:36. 4-G Fresno St. 0, UCLA 3. 10 plays, 58 yards, 03:30 (04:36) #94 M.Bhaghani kickoff 61 yards to the FSU04 #18 J.Moss return 10 yards to the FSU14 (#47 W.Mosier). Fresno St. drive starts at 04:31 1-10 FSU14 (04:29) No Huddle-Shotgun #1 M.Keene rush middle for 2 yards gain to the FSU16 (#49 C.Schwesinger). 2-8 FSU16 (03:54) No Huddle-Shotgun #1 M.Keene pass complete short middle to #11 R.Sharpe caught at FSU19, for 6 yards to the FSU22 (#49 C.Schwesinger). FSU22 (03:12) No Huddle-Shotgun #33 E.Gilliam rush middle for 1 yard gain to the FSU23 (#6 J.Davies; #93 J.Toia). 3-2 4-1 FSU23 (02:27) #49 C.Lawrence punt 37 yards to the UCLA40 fair catch by #17 L.Loya at UCLA40. 3 plays, 9 yards, 02:09

UCLA drive starts at 02:22

| 1-10 | UCLA40 | (02:20) #22 K.Jones rush middle for 2 yards gain to the UCLA42 (#23 J.Holmes; #0 K.Foreman). | |
|------|--------|---|----|
| 2-8 | UCLA42 | (01:41) #22 K.Jones rush middle for 2 yards gain to the UCLA44 (#7 P.Jackson; #92 G.Lightfoot). | |
| 3-6 | UCLA44 | (00:58) Shotgun #4 E.Garbers pass complete short right to #3 K.Gilmer caught at FSU49, for 7 yards to the FSU49 (#11 | P6 |
| | | J.Davis), 1ST DOWN. | |
| 1-10 | FSU49 | (00:30) Shotgun #4 E.Garbers pass incomplete short right to #7 J.Sturdivant thrown to FSU36 broken up by #3 A.Hamilton. | |
| 2-10 | FSU49 | (00:23) Shotgun #4 E.Garbers pass complete short right to #25 T.Harden caught at UCLA47, for 3 yards to the FSU46 (#3 | |
| | | A.Hamilton). | |
| | | | |

| | | Time | | 1st D | owns | | Conve | ersions | | | |
|------------|-------|-------|---|-------|------|---|-------|---------|---------|-----------|-----------|
| Summary | Score | Poss | R | Р | Х | Т | 3rd | 4td | Rushing | Passing | Penalties |
| Fresno St. | 0 | 03:55 | 0 | 0 | 1 | 1 | 0-2 | 0-0 | 3-5 | 3-4-0-10 | 0-0 |
| UCLA | 3 | 11:05 | 0 | 6 | 0 | 6 | 3-5 | 0-0 | 7-26 | 8-14-0-91 | 5-40 |





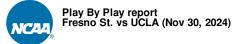
| FIRST QUARTER | | | | | | | | F | SU | | | | UCL | 4 | |
|------------------------|---------|------|-------|-----|-------|------|------|------------------------|-------|------|-------|-----|--------|------|-----|
| Score | | | | | | | | | 0 | | | | 3 | | |
| FIRST DOWNS | | | | | | | | | 1 | | | | 6 | | |
| RUSHES-YARDS (NE | T) | | | | | | | 3 | -5 | | | | 7-26 | | |
| PASSING YDS (NET) | | | | | | | | 1 | 10 | | | | 91 | | |
| Passes Cmp-Att-Int | | | | | | | | 3- | 4-0 | | | | 8-14- | 0 | |
| TOTAL OFFENSE PL | AYS-YAR | DS | | | | | | 7- | -15 | | | | 21-11 | 7 | |
| Fumble Returns-Yards | ; | | | | | | | 0 | -0 | | | | 0-0 | | |
| Punt Returns-Yards | | | | | | | | 0 | -0 | | | | 0-0 | | |
| Kickoff Returns-Yards | | | | | | | | 1- | 10 | | | | 1-34 | | |
| Interception Returns-Y | ards | | | | | | | 0 | -0 | | | | 0-0 | | |
| Punts (Number-Avg) | | | | | | | | 2-3 | 35.0 | | | | 1-38. | C | |
| Fumbles-Lost | | | | | | | | 0 | -0 | | | | 1-0 | | |
| Penalties-Yards | | | | | | | | 0 | -0 | | | | 5-40 | | |
| Possession Time | | | | | | | | 03 | :55 | | | | 11:05 | 5 | |
| Third-Down Conversio | ns | | | | | | | 0 0 | of 2 | | | | 3 of s | 5 | |
| Fourth-Down Conversi | ons | | | | | | | 0 0 | of 0 | | | | 0 of (|) | |
| Red-Zone Scores-Cha | nces | | | | | | | 0 | -0 | | | | 1-1 | | |
| | FF | RESN | O ST. | | | | | | | UC | LA | | | | |
| Rushing | No. | Gain | Loss | Net | TD | Lg | Avg | Rushing | No. | Gain | Loss | Net | TD | Lg | 4 |
| Bryson Donelson | 1 | 2 | 0 | 2 | 0 | 2 | 2.0 | Keegan Jones | 4 | 12 | 0 | 12 | 0 | 4 | |
| Mikey Keene | 1 | 2 | 0 | 2 | 0 | 2 | 2.0 | T.J. Harden | 2 | 11 | 0 | 11 | 0 | 6 | |
| Elijah Gilliam | 1 | 1 | 0 | 1 | 0 | 1 | 1.0 | Ethan Garbers | 1 | 3 | 0 | 3 | 0 | 3 | |
| Passing | C-A-I | Y | ′ds T | D | Long | | Sack | Passing | C-A- | ·I | Yds | TD | Lon | g | Sa |
| Mikey Keene | 3-4-0 | | 10 | 0 | 6 | | 0 | Ethan Garbers | 8-14- | 0 | 91 | 0 | 26 | | (|
| Receiving | TAR | No. | Yards | YA | C 1 | ΓD | Long | Receiving | TAR | No. | Yards | Y | AC | TD | Lo |
| Raylen Sharpe | 2 | 1 | 6 | 3 | | 0 | 6 | Moliki Matavao | 3 | 3 | 50 | 1 | 5 | 0 | 1 |
| Jalen Moss | 1 | 1 | 3 | 7 | | 0 | 3 | Logan Loya | 1 | 1 | 19 | 1 | 2 | 0 | |
| Bryson Donelson | 1 | 1 | 1 | 2 | | 0 | 1 | Titus Mokiao-Atimalala | 2 | 1 | 10 | (| 0 | 0 | |
| | | | | | | | | Kwazi Gilmer | 3 | 1 | 7 | (| 0 | 0 | |
| Punting | No. | Yds | Avg | Lon | g | In20 | ТВ | Punting | No. | Yds | Avg | Lor | ng | In20 | |
| Clay Lawrence | 2 | 70 | 35.0 | 37 | | 0 | 0 | Brody Richter | 1 | 38 | 38.0 | 38 | 3 | 1 | |
| Punt Returns | No. | | Yards | Т | D | L | ong | Punt Returns | No. | | Yards | | TD | L | on |
| Kick Returns | No. | | Yards | Г | D | L | ong | Kick Returns | No. | | Yards | | TD | | .on |
| Jalen Moss | 1 | | 10 | | 0 | | 10 | Keegan Jones | 1 | | 34 | | 0 | | 34 |
| Tackles | UA-A | 1 | Total | S | Sacks | | TFL | Tackles | UA- | A | Total | : | Sacks | | т |
| Al'zillion Hamilton | 3-0 | | 3 | | 0.0 | | 0.0 | Carson Schwesinger | 3-0 | | 3 | | 0.0 | | C |
| Jayden Davis | 3-0 | | 3 | | 0.0 | | 0.0 | Devin Aupiu | 1-0 | | 1 | | 0.0 | | C |
| Phoenix Jackson | 2-1 | | 3 | | 0.0 | | 0.0 | Jay Toia | 0-1 | | 1 | | 0.0 | | C |
| Gavriel Lightfoot | 1-1 | | 2 | | 0.0 | | 0.0 | Jaylin Davies | 0-1 | | 1 | | 0.0 | | C |
| | | | | | | | | | | | | | | | |



2nd Quarter

| | | 2nd Quarter | |
|--------------|----------------------|---|----|
| 3-7 | FSU46 | (14:59) Shotgun #4 E.Garbers pass complete short left to #25 T.Harden caught at UCLA47, for 8 yards loss to the UCLA46 | |
| 4-15 | UCLA46 | (#3 A.Hamilton; #5 D.Bridges). (14:15) #91 B.Richter punt 49 yards to the FSU05 #18 J.Moss return 7 yards to the FSU14 fumbled by #18 J.Moss at FSU14 forced by #46 T.Drosos recovered by UCLA #18 J.Marshall at FSU12, End Of Play. | |
| UCL | A drive st | 6 plays, 6 yards, 03:20 arts at 14:02 | |
| 1-10 2-10 | FSU12 FSU12 | (14:01) Shotgun #4 E.Garbers pass incomplete short middle to #17 L.Loya thrown to FSU00 broken up by #11 J.Davis. (13:53) Shotgun #22 K.Jones rush right for 0 yards to the FSU12 (#5 D.Bridges). | |
| 3-10 | FSU12 FSU22 | red on the play. (13:31) Shotgun #4 E.Garbers sacked for loss of 10 yards to the FSU22 (#7 P.Jackson). (12:51) #94 M.Bhaghani field goal attempt from 40 yards GOOD (H: #45 C.Barry, LS: #50 S.Abdul-Wahab), clock 12:51. | |
| | | Fresno St. 0, UCLA 6. | |
| | | <i>4 plays, -10 yards, 01:11</i> (12:51) #94 M.Bhaghani kickoff 59 yards to the FSU06 #18 J.Moss return 18 yards to the FSU24 (#17 J.Woods). | |
| | | re starts at 12:46 | |
| | FSU24 | (12:21) No Huddle-Shotgun #1 M.Keene pass complete short middle to #18 J.Moss caught at FSU29, for 5 yards to the FSU29 (#20 K.Medrano). | |
| 2-4 | FSU29 | (12:11) No Huddle-Shotgun #1 M.Keene pass complete short middle to #0 M.Dalena caught at FSU28, for 1 yard loss to the FSU28 (#20 K.Medrano). | Do |
| 3-5 | FSU28 | (11:32) No Huddle-Shotgun #1 M.Keene pass complete short right to #0 M.Dalena caught at FSU34, for 9 yards to the FSU37 (#6 J.Davies), 1ST DOWN. | P2 |
| | FSU37 | (11:10) No Huddle-Shotgun #1 M.Keene pass incomplete short middle to #4 C.James thrown to FSU45 broken up by #7 K.Wallace. | |
| 2-10 | FSU37 | (11:07) No Huddle-Shotgun #1 M.Keene pass complete short right to #26 B.Donelson caught at FSU30, for 7 yards to the FSU44 (#11 R.Henderson), out of bounds. | |
| 3-3 | FSU44 | (10:21) No Huddle-Shotgun #1 M.Keene pass incomplete deep middle to #6 T.Grear Jr. thrown to UCLA36 broken up by #7 K.Wallace. | |
| 4-3 | FSU44 | (10:16) No Huddle #87 J.Tarwater rush right for 1 yard gain to the FSU45 (#23 A.Adkins) PENALTY UCLA Face Mask (#23 A.Adkins) 15 yards from FSU45 to UCLA40, 1ST DOWN. | X3 |
| | | (10:05) No Huddle-Shotgun #1 M.Keene sacked for loss of 3 yards to the UCLA43 (#20 K.Medrano). (09:23) No Huddle-Shotgun #1 M.Keene pass complete short left to #88 R.Anderson caught at UCLA43, for 15 yards to the UCLA28 (#20 K.Medrano), 1ST DOWN. | P4 |
| 1-10 | UCLA28 | (09:03) No Huddle-Shotgun #1 M.Keene pass incomplete short left to #18 J.Moss thrown to UCLA11. | |
| 2-10 | UCLA28 | (08:58) No Huddle-Shotgun #0 M.Dalena rush left for 20 yards gain to the UCLA08 (#55 A.Fuimaono), 1ST DOWN. | R5 |
| | | (08:11) No Huddle-Shotgun #3 J.Wood pass incomplete short left to #0 M.Dalena thrown to UCLA00. (08:10) No Huddle-Shotgun #1 M.Keene pass complete short right to #18 J.Moss caught at UCLA12, for 1 yard to the | |
| 3-G | | UCLA07 (#7 K.Wallace). (07:33) No Huddle-Shotgun #1 M.Keene pass complete short middle to #11 R.Sharpe caught at UCLA00, for 7 yards to the UCLA00 TOUCHDOWN, clock 07:29. | |
| <u> </u> | UCLA03 | #46 D.Lynch kick attempt good (H: #41 N.Verdugo, LS: #52 W.Brown). Fresno St. 7, UCLA 6. | |
| | | 14 plays, 76 yards, 05:17 | |
| UCL | A drive st | (07:29) #46 D.Lynch kickoff 65 yards to the UCLA00, Touchback. arts at 07:29 | |
| 1-10 | UCLA25 | (07:28) Shotgun #22 K.Jones rush right for 1 yard loss to the UCLA24 (#15 J.Neal). | |
| 3-11 | UCLA24 | (06:45) Shotgun #4 E.Garbers pass incomplete short left to #88 M.Matavao thrown to UCLA32. (06:40) Shotgun #4 E.Garbers pass complete short right to #2 T.Mokiao-Atimalala caught at UCLA38, for 28 yards to the FSU48 (#15 J.Neal), out of bounds, 1ST DOWN. | P7 |
| | FSU48 UCLA49 | (06:02) #22 K.Jones rush left for 3 yards loss to the UCLA49 (#3 A.Hamilton). (05:16) Shotgun #4 E.Garbers sacked for loss of 7 yards to the UCLA42 (#32 D.Clark). | |
| | | (04:34) Shotgun #4 E.Garbers pass complete short middle to #88 M.Matavao caught at UCLA40, for 12 yards to the FSU46 (#8 T.Nomura). | |
| 4-8 | FSU46 | (03:52) #91 B.Richter punt 46 yards to the FSU00, Touchback. 6 plays, 29 yards, 03:44 | |
| | no St. driv FSU20 | ve starts at 03:45 (03:44) No Huddle-Shotgun #26 B.Donelson rush middle for 6 yards gain to the FSU26 (#49 C.Schwesinger) PENALTY | X6 |
| | FSU36 | UCLA Holding (#95 S.Havili Kaufusi) 10 yards from FSU26 to FSU36, 1ST DOWN. (03:20) No Huddle-Shotgun #1 M.Keene pass incomplete short right thrown to FSU43 QB hurried by #20 K.Medrano. | 70 |
| | FSU36 | (03:25) No Huddle-Shotgun #1 M.Keene pass incomplete short middle to #18 J.Moss thrown to FSU46 broken up by #49 C.Schwesinger. | |
| | FSU36 FSU29 | (03:10) No Huddle-Shotgun #1 M.Keene sacked for loss of 7 yards to the FSU29 (#49 C.Schwesinger). (02:32) #49 C.Lawrence punt 47 yards to the UCLA24 fair catch by #17 L.Loya at UCLA24. <i>4 plays, 9 yards, 01:17</i> | |
| | | arts at 02:28 | |
| | | (02:27) Shotgun #4 E.Garbers pass incomplete short middle to #88 M.Matavao thrown to UCLA29 broken up by #8 T.Nomura. | De |
| | | (02:22) Shotgun #4 E.Garbers pass complete short middle to #28 J.Pedersen caught at UCLA34, for 13 yards to the UCLA37 (#32 D.Clark), 1ST DOWN. | P8 |
| | | (01:57) Shotgun #4 E.Garbers pass incomplete short left to #7 J.Sturdivant thrown to UCLA50. (01:53) Shotgun #4 E.Garbers pass complete short left to #29 A.Frias II caught at UCLA34, for 4 yards to the UCLA41 (#32 D.Clark; #7 P.Jackson). | |
| 3-6 | UCLA41 | (01:30) No Huddle-Shotgun #4 E.Garbers sacked for loss of 1 yard to the UCLA40 (#23 J.Holmes, #5 D.Bridges). (01:26) Timeout by FSU. | |
| 4-7 | UCLA40 | (01:24) #91 B.Richter punt 50 yards to the FSU10 fair catch by #18 J.Moss at FSU10. | |
| | | | |





5 plays, 16 yards, 01:10

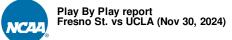
| | | | | | 5 plays, | 16 yards, 01 | :10 | | | |
|-----------------|----------------------------|------------|-----------|----------------|------------|-----------------------|---------------|-------------------|----------------------|------------------|
| Fresno St. driv | ve starts at 0 | 1:18 | | | | | | | | |
| 1-10 FSU10 | (01:16) No F 1ST DOWN. | luddle-Sho | otgun #2 | 26 B.Donelso | on rush mi | ddle for 24 y | ards gain to | the FSU34 (#7 | K.Wallace), out of b | bounds, R7 |
| 1-10 FSU34 | (01:08) No H | luddle-Sho | otgun # | 1 M.Keene p | ass incom | plete short n | niddle to #26 | B.Donelson thr | own to FSU36. | |
| 2-10 FSU34 | FSU40 (#30 | J.Vaughn |), out of | bounds. | | | | 0 | SU38, for 6 yards t | |
| 3-4 FSU40 | (01:00) No H FSU45 (#30 | | | | ass comp | ete short lef | to #26 B.Do | onelson caught a | at FSU43, for 5 yard | ds to the P8 |
| 1-10 FSU45 | (00:48) No H UCLA44 (#4 | | | | | | | onelson caught a | at FSU47, for 11 ya | rds to the P9 |
| 1-10 UCLA44 | (00:35) No H | luddle-Sho | otgun # | 1 M.Keene p | ass incom | plete short n | niddle to #29 | J.Arceneaux th | rown to UCLA38. | |
| 2-10 UCLA44 | (00:29) No H | luddle-Sho | otgun # | 1 M.Keene p | ass comp | lete short rig | ht to #33 E.0 | Gilliam caught at | UCLA42, for 2 yar | ds to the |
| | ÙCLA42 (#9 | | | | | 0 | | 0 | · · | |
| | (00:23) Time | eout bv FŚ | U. | | | | | | | |
| 3-8 UCLA42 | | | | 1 M.Keene p | ass comp | ete short lef | to #26 B.D. | onelson caught a | at UCLA48, for 4 ya | ards to the |
| | UCLA38 (#4 | 9 C.Schwe | esinaer) | . out of bour | nds. | | | | | |
| 4-4 UCLA38 | | | | | | ete short mi | dle to #11 l | R.Sharpe caught | t at UCLA30, for 8 y | vards to the P10 |
| | UCLA30 (#4 | | | | | | | | | |
| | (00:04) Time | | | , | | | | | | |
| 1-10 UCLA30 | | | | l attempt froi | m 48 vard | GOOD (H: | #41 N.Verdi | ιαο. I S: #52 W.F | Brown), clock 00:00 |). |
| | (00100) # 10 | | <u></u> | | | St. 10, UCL | | - <u>-</u> | | |
| | | | | | | . 60 yards. 0 | | | | |
| | | | | | ro plays | , <i>oo ya</i> ras, o | 1.10 | | | |
| | | Time | | 1st Dowr | ns | Conv | ersions | | | |
| Summary | Score | Poss | R | | ХТ | 3rd | 4td | Rushing | Passing | Penalties |
| Fresno St. | 10 | 07:57 | 2 | 5 | 29 | 3-6 | 1-2 | 6-41 | 13-21-0-79 | 0-0 |
| UCLA | 3 | 07:03 | ō | - | 0 2 | 1-5 | 0-0 | 622 | 5-9-0-49 | 2-25 |
| | Ũ | | | - | | | 50 | | | 0 |





| SECOND QUARTER | | | | | | | | FS | SU | | | | UCLA | 1 | |
|-----------------------|---------|---------|-----------|--------|-------|-------|-----------|------------------------|-------|------|-------|-----|--------|------|------|
| Score | | | | | | | | 1 | 0 | | | | 3 | | |
| FIRST DOWNS | | | | | | | | ç |) | | | | 2 | | |
| RUSHES-YARDS (NE | ET) | | | | | | | 6 | 41 | | | | 622 | | |
| PASSING YDS (NET |) | | | | | | | 7 | 9 | | | | 49 | | |
| Passes Cmp-Att-Int | | | | | | | | 13-2 | 21-0 | | | | 5-9-0 | | |
| TOTAL OFFENSE PI | _AYS-YA | RDS | | | | | | 27- | 120 | | | | 15-27 | , | |
| Fumble Returns-Yards | 5 | | | | | | | 0- | -0 | | | | 0-0 | | |
| Punt Returns-Yards | | | | | | | | 1- | 7 | | | | 0-0 | | |
| Kickoff Returns-Yards | 6 | | | | | | | 1- | 18 | | | | 0-0 | | |
| Interception Returns- | /ards | | | | | | | 0- | -0 | | | | 0-0 | | |
| Punts (Number-Avg) | | | | | | | | 1-4 | 7.0 | | | | 3-48.3 | 3 | |
| Fumbles-Lost | | | | | | | | 1- | | | | | 0-0 | | |
| Penalties-Yards | | | | | | | | 0- | -0 | | | | 2-25 | | |
| Possession Time | | | | | | | | 07 | 57 | | | | 07:03 | 1 | |
| Third-Down Conversion | ons | | | | | | | 3 c | - | | | | 1 of 5 | | |
| Fourth-Down Convers | | | | | | | | 1 c | f 2 | | | | 0 of 0 |) | |
| Red-Zone Scores-Cha | ances | | | | | | | 1. | -1 | | | | 1-1 | | |
| | F | RESN | IO ST. | | | | | | | UCL | _A | | | | |
| Rushing | No. | Gain | Loss | Net | TD | Lg | Avg | Rushing | No. | Gain | Loss | Net | TD | Lg | Ανς |
| Bryson Donelson | 2 | 30 | 0 | 30 | 0 | 24 | 15.0 | Keegan Jones | 3 | 0 | 4 | -4 | 0 | 0 | -1.3 |
| Mac Dalena | 1 | 20 | 0 | 20 | 0 | 20 | 20.0 | Ethan Garbers | 3 | 0 | 18 | -18 | 0 | 0 | -6.0 |
| Jake Tarwater | 1 | 1 | 0 | 1 | 0 | 1 | 1.0 | | | | | | | | |
| Mikey Keene | 2 | 0 | 10 | -10 | 0 | 0 | -5.0 | | | | | | | | |
| Passing | C-A | \-I | Yds | TD | Long | | Sack | Passing | C-A- | I Y | ′ds 1 | D | Long | l | Sack |
| Mikey Keene | 13-2 | 0-0 | 79 | 1 | 15 | | 2 | Ethan Garbers | 5-9-0 |) 4 | 49 | 0 | 28 | | 3 |
| Joshua Wood | 0-1 | -0 | 0 | 0 | 0 | | 0 | | | | | | | | |
| Receiving | TAR | No. | Yards | YA | С ТС |) | Long | Receiving | TAR | No. | Yards | Y/ | NC 1 | TD | Long |
| Bryson Donelson | 5 | 4 | 27 | 35 | 5 0 | | 11 | Titus Mokiao-Atimalala | 1 | 1 | 28 | 1 | 4 | 0 | 28 |
| Mac Dalena | 4 | 3 | 14 | 5 | 0 | | 9 | Jack Pedersen | 1 | 1 | 13 | 3 | 3 | 0 | 13 |
| Raylen Sharpe | 2 | 2 | 15 | 0 | 1 | | 8 | Moliki Matavao | 3 | 1 | 12 | 1 | | 0 | 12 |
| Jalen Moss | 4 | 2 | 6 | 5 | 0 | | 5 | Anthony Frias II | 1 | 1 | 4 | 7 | 7 | 0 | 4 |
| Punting | No. | Yds | Avg | Lon | g In | 20 | ТВ | Punting | No. | Yds | Avg | Lor | ıg | In20 | TB |
| Clay Lawrence | 1 | 47 | 47.0 | 47 | (| 0 | 0 | Brody Richter | 3 | 145 | 48.3 | 50 |) | 2 | 1 |
| Punt Returns | No. | | Yards | Т | D | Lo | ong | Punt Returns | No. | | Yards | - | ГD | L | ong |
| Jalen Moss | 1 | | 7 | (| 0 | | 7 | | | | | | | | |
| Kick Returns | No. | | Yards | Т | D | Lo | ong | Kick Returns | No. | | Yards | - | ΓD | L | ong |
| Jalen Moss | 1 | | 18 | (| 0 | 1 | 18 | | | | | | | | |
| Tackles | UA- | Α | Total | S | acks | | TFL | Tackles | UA- | Α | Total | 9 | Sacks | | TFL |
| Dean Clark | 2-1 | | 3 | | 1.0 | | 1.0 | Carson Schwesinger | 4-0 |) | 4 | | 1.0 | | 1.0 |
| Devo Bridges | 1-2 | 2 | 3 | | 0.5 | | 1.0 | Kain Medrano | 4-0 |) | 4 | | 1.0 | | 2.0 |
| Al'zillion Hamilton | 1-1 | | 2 | | 0.0 | | 1.5 | Joseph Vaughn | 2-0 |) | 2 | | 0.0 | | 0.0 |
| Julian Neal | 2-0 |) | 2 | | 0.0 | | 1.0 | K.J. Wallace | 2-0 |) | 2 | | 0.0 | | 0.0 |
| Qtr Time Scoring | Play | | | | | | | | | | | | | | V-H |
| 2nd 12:51 UCLA - # | | ghani 4 | 10 yd FG, | 410, C |)1:11 | | | | | | | | | | 0-3 |
| 2nd 07:29 FSU - #1 | | - | • | | | #46 E | D.Lynch k | ck), 14-76, 05:17 | | | | | | | 7-3 |
| | | | | | , | | | • | | | | | | | 10-3 |





2rd O ort

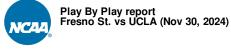
| | | | | | | | 3rd Qu | | | | | | |
|-------------|-----------------|---|------------------------|------------------------|--------------|-----------------------|--------------------------|--------------------------------------|---------------------|-------------------------|--|---------------------|------------|
| Fres | no St. driv | (15:00) #94 N 14 ve starts at / | | ni kickoff | 65 yards | s to the | FSU00 # | 18 J.Moss re | eturn 14 yar | rds to the FSU1 | 4 (#83 R.Weir). | | |
| 1-10 | FSU14 | (14:52) No H FSU18 (#9 K | uddle-Sho .Moore) P | ENALTY | FSU Ille | gal Sub | stitution 5 | yards from | FSU14 to F | SU09. NO PLA | U16, for 4 yards Y. | | |
| 1-15 | FSU09 | (14:29) NO H K.Moore. | udale-Sho | igun #1 I | M.Keene | e pass II | ncomplete | e snort left to | 0 #18 J.MOS | s thrown to FSU | J23 broken up b | y #9 | |
| 2-15 | FSU09 | | uddle-Sho | otgun #1 l | M.Keene | e pass ir | ncomplete | e short right | to #0 M.Da | lena thrown to F | SU15 broken up | o by #17 | |
| | FSU09 | ÈSU14 (#7 K | .Wallace). | 0 | | | | Ū | | U | J08, for 5 yards t | o the | |
| | FSU14 | (13:44) #49 (| C.Lawrenc | e punt 42 | 2 yards t | | | ir catch by # a <i>rds, 01:18</i> | 17 L.Loya a | at UCLA44. | | | |
| | | arts at 13:39 | | | . . . | | | <u> </u> | | | "O A LL " | | |
| | UCLA44 FSU49 | | uddle-Shc | otgun #4 l | E.Garbe | rs pass | complete | | | | iura; #3 A.Hamili SU44, for 9 yards | | P9 |
| 1-10 | FSU40 | | uddle-Sho | tgun #4 l | E.Garbe | rs pass | complete | short right | to #88 M.Ma | atavao caught a | t FSU28, for 35 | yards to | P10 |
| 1-G | FSU05 FSU03 | (11:45) #25`1 #94 M.Bhagh | Γ.Harden ι | rush mido | dle for 5 | yards g | ain to the | FSU00 TO \$50 S.Abdul | JCHDOWN -Wahab). | , clock 11:43. | | | |
| | | | | | | | | 0, UCLA 13 | | | | | |
| | | (, , , , , , , , , , , , , , , , , , , | | | | | | ards, 01:56 | | | | | |
| | | (11:43) #94 M ve starts at 11 | l:43 | | • | | | | | | | | |
| 1-10 | FSU25 | (11:41) No H Kaufusi). | uddle-Sho | tgun #26 | B.Done | elson rus | sh middle | for 4 yards | gain to the | FSU29 (#49 C.8 | Schwesinger; #9 | 5 S.Havili | |
| 2-6 | FSU29 | | uddle-Sho | otgun #1 l | M.Keene | e pass ir | ncomplete | e short right | to #11 R.Sh | narpe thrown to | FSU34 broken u | ıp by #20 | |
| 3-6 | FSU29 | FSU37 (#9 K | .Moore), c | but of bou | unds, 1S | T DOW | N. | | | - | 137, for 8 yards t | | P11 |
| | FSU37 | FSU39 (#2 O | .Oladejo). | out of bo | ounds PE | ENALTY | Y FSU Ho | lding (#77 T | .Penright) 1 | 0 yards from FS | FSU31, for 2 ya SU37 to FSU27. | rds to the NO PLAY. | |
| | FSU27 | | | | | | | | | FŚU30 (#17 J.V | | varda ta | |
| | FSU30 | the FSU34 (# | 49 C.Sch | wesinger | ; #17 J.V | Voods). | • | | | • | at FSU34, for 4 | - | |
| 3-13 | FSU34 | (09:20) No H FSU44 (#49 | | | | | complete s | short right to | 9 #87 J.Tarv | vater caught at | FSU40, for 10 ya | ards to the | |
| 4-3 | FSU44 | | C.Lawrenc | e punt 36 | 6 yards t | o the U A25. | | - | - | at UCLA20 PEN | ALTY FSU Illega | I | |
| | A drive st | arts at 08:31 | | | | 6 p | lays, 19 y | ards, 03:12 | | | | | |
| 1-10 | UCLA25 | (08:28) Shoto (#4 R.Miller), | ÍST DOV | VN. | | | | | 0 | | r 13 yards to the | UCLA38 | P11 |
| 1-10 2-2 | UCLA38 | (07:47) #29 A | A.Frias II r | ush midd Frias II r | le for 8 y | yards ga dle for 4 | ain to the 1 vards oa | UCLA46 (#0 |) K.Forema | n). D.Clark), 1ST E | OWN | | R12 |
| 1-10 | UCLA50 | (06:15) Shot | gun #4 E.0 | Garbers r | ush mide | dle for 1 | l yard gai | n to the FSL | J49 (#9 M.L | angley). | | | 1112 |
| 2-9 | | (#3 A.Hamilto | on). | • | | • | | | | - | for 8 yards to th | e FSU41 | Dia |
| 3-1 1-10 | FSU41 FSU35 | (04:50) #29 / (04:07) Shoto D.Clark), 1ST | gun #4 E.0 | | | | | | | | ards to the FSU | 18 (#32 | R13 P14 |
| 1-10 | FSU18 | (03:28) Shoto | gun #29 A | | | | | | | | | | |
| 2-6 | FSU14 | | | | | | | | | Agina; #92 G.L | ightfoot). | | |
| 3-2 4-1 | FSU10 FSU09 | (02:05) Shoto (01:28) #4 E. | | | | | | | | omura).)6, TURNOVER | ON DOWNS. | | |
| - | | . , | | - | | | | vards, 07:06 | | | | | |
| | FSU09 | /e starts at 01 | | taun #20 | | | ich middle | o for 7 varde | anin to the | FSU16 (#15 D. | Tuazama) | | |
| 2-3 | FSU16 | (01:01) No H | uddle-Sho | otgun #1 l | M.Keene | | | | | | at FSU13, for 2 | yards loss | |
| 3-5 | FSU14 | to the FSU14 (00:18) No H UCLA48 (#9 | uddle-Sho | otgun #1 l | M.Keene | e pass c | complete s | short middle | to #4 C.Jar | mes caught at F | SU33, for 38 yaı | rds to the | P12 |
| | | | Time | | | owns | | Conve | reione | | | | |
| Sum | mary | Score | Poss | R | P | X | т | 3rd | 4td | Rushing | Passing | Penalti | es |
| Fresr | no St. | 0 | 05:58 | 0 | 2 | 0 | 2 | 2-4 | 0-0 | 3-14 | 6-9-0-63 | 3-20 | |
| UCLA | Ą | 7 | 09:02 | 2 | 4 | 0 | 6 | 1-2 | 0-1 | 9-40 | 5-6-0-82 | 0-0 | |





| THIRD QUARTER | | | | | | | | | FSU | | | | UCL | Α |
|-------------------------|--------|------|-------|------|------|-----|------|--------------------|--------|------|-------|-----|-------|-----|
| Score | | | | | | | | | 0 | | | | 7 | |
| FIRST DOWNS | | | | | | | | | 2 | | | | 6 | |
| RUSHES-YARDS (NET |) | | | | | | | | 3-14 | | | | 9-40 |) |
| PASSING YDS (NET) | | | | | | | | | 63 | | | | 82 | |
| Passes Cmp-Att-Int | | | | | | | | | 6-9-0 | | | | 5-6-0 |) |
| TOTAL OFFENSE PLA | YS-YAF | RDS | | | | | | | 12-77 | | | | 15-12 | 22 |
| Fumble Returns-Yards | | | | | | | | | 0-0 | | | | 0-0 | |
| Punt Returns-Yards | | | | | | | | | 0-0 | | | | 0-0 | |
| Kickoff Returns-Yards | | | | | | | | | 1-14 | | | | 0-0 | |
| Interception Returns-Ya | ırds | | | | | | | | 0-0 | | | | 0-0 | |
| Punts (Number-Avg) | | | | | | | | | 2-39.0 | | | | 0-0.0 |) |
| Fumbles-Lost | | | | | | | | | 0-0 | | | | 0-0 | |
| Penalties-Yards | | | | | | | | | 3-20 | | | | 0-0 | |
| Possession Time | | | | | | | | | 05:58 | | | | 09:0 | 2 |
| Third-Down Conversions | s | | | | | | | | 2 of 4 | | | | 1 of | 2 |
| Fourth-Down Conversion | ns | | | | | | | | 0 of 0 | | | | 0 of | 1 |
| Red-Zone Scores-Chan | ces | | | | | | | | 0-0 | | | | 1-2 | |
| | FF | RESN | O ST. | | | | | | | UCL | A | | | |
| Rushing | No. | Gain | Loss | Net | TD | Lg | Avg | Rushing | No. | Gain | Loss | Net | TD | L |
| Bryson Donelson | 2 | 7 | 0 | 7 | 0 | 4 | 3.5 | Anthony Frias II | 6 | 27 | 0 | 27 | 0 | |
| Johnathan Arceneaux | 1 | 7 | 0 | 7 | 0 | 7 | 7.0 | T.J. Harden | 2 | 12 | 0 | 12 | 1 | |
| | | | | | | | | Ethan Garbers | 1 | 1 | 0 | 1 | 0 | |
| Passing | C-A-I | Y | 'ds T | D | Long | | Sack | Passing | C-A-I | Y | ds 1 | D | Long | g |
| Mikey Keene | 6-9-0 | (| 63 (|) | 38 | | 0 | Ethan Garbers | 5-6-0 | 8 | 32 | 0 | 35 | |
| Receiving | TAR | No. | Yards | YA | с т | D | Long | Receiving | TAR | No. | Yards | YA | AC | TD |
| Bryson Donelson | 2 | 2 | 2 | 1 | (| 0 | 4 | Kwazi Gilmer | 3 | 3 | 39 | 2 | 1 | 0 |
| Chedon James | 1 | 1 | 38 | 19 | (| 0 | 38 | Moliki Matavao | 2 | 2 | 43 | 2 | 6 | 0 |
| Jake Tarwater | 1 | 1 | 10 | 4 | (| 0 | 10 | Leo Kemp | 1 | 0 | 0 | C |) | 0 |
| Mac Dalena | 2 | 1 | 8 | 0 | (| 0 | 8 | | | | | | | |
| Punting | No. | Yds | Avg | Long | g I | n20 | ТВ | Punting | No. | Yds | Avg | Lor | ng | Inź |
| Clay Lawrence | 2 | 78 | 39.0 | 42 | | 0 | 0 | | | | | | | |
| Punt Returns | No. | | Yards | Т | D | L | ong | Punt Returns | No. | | Yards | | TD | |
| Kick Returns | No. | | Yards | Т | D | L | ong | Kick Returns | No. | | Yards | | TD | |
| Jalen Moss | 1 | | 14 | (| C | | 14 | | | | | | | |
| Tackles | UA-A | | Total | | acks | | TFL | Tackles | UA- | | Total | | Sacks | |
| Al'zillion Hamilton | 2-1 | | 3 | | 0.0 | | 0.0 | Carson Schwesinger | 0-3 | | 3 | | 0.0 | |
| Dean Clark | 2-0 | | 2 | | 0.0 | | 0.0 | Jalen Woods | 1-1 | | 2 | | 0.0 | |
| Kosi Agina | 1-1 | | 2 | | 0.0 | | 0.0 | Kaylin Moore | 2-0 | | 2 | | 0.0 | |
| Malachi Langley | 2-0 | | 2 | | 0.0 | | 0.0 | Drew Tuazama | 1-0 | | 1 | | 0.0 | |
| Qtr Time Scoring Pl | 0.1 | | | | | | | | | | | | | |

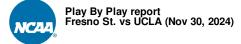




4th Quarter

| | | tin dualier | |
|-------------|----------------|--|-----|
| 1-10 | | (14:58) No Huddle-Shotgun #1 M.Keene pass complete short middle to #0 M.Dalena caught at UCLA50, for 2 yards to the UCLA46 (#20 K.Medrano). | |
| 2-8 | UCLA46 | (14:18) No Huddle-Shotgun #1 M.Keene pass incomplete short right thrown to UCLA50 QB hurried by #93 J.Toia PENALTY FSU Holding (#26 B.Donelson) 10 yards from UCLA46 to FSU44. NO PLAY. | |
| | FSU44 | (14:13) No Huddle-Shotgun #1 M.Keene pass complete short left to #26 B.Donelson caught at FSU39, for 6 yards to the FSU50 (#20 K.Medrano; #49 C.Schwesinger). | |
| 3-12 | UCLA50 | (13:27) No Huddle-Shotgun #1 M.Keene pass complete short right to #0 M.Dalena caught at UCLA48, for 2 yards to the UCLA48 (#49 C.Schwesinger). | |
| 4-10 | UCLA48 | (12:45) #49 C.Lawrence punt 40 yards to the UCLA08 fair catch by #17 L.Loya at UCLA08. 6 plays, 43 yards, 03:45 | |
| UCL/ | A drive sta | arts at 12:40 | |
| | | (12:39) Shotgun #29 A.Frias II rush middle for 3 yards gain to the UCLA11 (#32 D.Clark). | |
| | | (12:02) Shotgun #4 E.Garbers pass complete short middle to #17 L.Loya caught at UCLA24, for 21 yards to the UCLA32 (#32 D.Clark; #8 T.Nomura), 1ST DOWN. | P15 |
| 1-10 | UCLA32 | (11:28) Shotgun #4 E.Garbers pass complete short right to #3 K.Gilmer caught at UCLA35, for 3 yards to the UCLA35 (#15 J.Neal), out of bounds. | |
| 2-7 2-12 | | PENALTY UCLA False Start (#64 S.Yoon) 5 yards from UCLA35 to UCLA30. NO PLAY. (10:27) Shotgun #4 E.Garbers pass complete short middle to #88 M.Matavao caught at UCLA32, for 9 yards to the | |
| 3-3 | | UCLA39 (#17 J.Embry). (09:37) Shotgun #4 E.Garbers pass incomplete short right to #88 M.Matavao thrown to UCLA40 QB hurried by #0 | |
| | | (09:30) #91 B.Richter punt 61 yards to the FSU00, Touchback. | |
| | | 5 plays, 31 yards, 03:19 | |
| | | | |
| | FSU20 FSU22 | (09:19) No Huddle-Shotgun #26 B.Donelson rush middle for 2 yards gain to the FSU22 (#49 C.Schwesinger). (08:48) No Huddle-Shotgun #1 M.Keene pass incomplete short middle to #11 R.Sharpe thrown to FSU31 broken up by #4 B.Addison QB hurried by #49 C.Schwesinger. | |
| 3-8 | FSU22 | (08:44) No Huddle-Shotgun #1 M.Keene pass complete short left to #33 E.Gilliam caught at FSU16, for 6 yards to the FSU28 (#20 K.Medrano). | |
| 4-2 | FSU28 | (08:01) #49 C.Lawrence punt 49 yards to the UCLA23 #17 L.Loya return for loss of 1 yard to the UCLA22 (#7 P.Jackson; #29 J.Carrillo). | |
| | | 3 plays, 8 yards, 01:29 | |
| UCL/ | A drive sta | arts at 07:52 | |
| 1-10 | UCLA22 | (07:50) Shotgun #4 E.Garbers pass incomplete short right to #3 K.Gilmer thrown to UCLA40. | |
| | | (07:46) Shotgun #4 E.Garbers pass complete short middle to #29 A.Frias II caught at UCLA27, for 14 yards to the UCLA36 (#7 P.Jackson), 1ST DOWN. | P16 |
| 1-10 | UCLA36 | (07:07) Shotgun #4 E.Garbers rush right for 9 yards gain to the UCLA45 (#8 T.Nomura). | |
| | | (06:25) Shotgun #4 E.Garbers pass complete short right to #2 T.Mokiao-Àtimalala caught at UCLA45, for 7 yards to the FSU48 (#0 K.Foreman), out of bounds, 1ST DOWN. | P17 |
| 1-10 | FSU48 | (05:51) Shotgun #4 E.Garbers pass incomplete deep right to #17 L.Loya thrown to FSU25. | |
| 2-10 | FSU48 FSU44 | (05:46) Shotgun #29 A.Frias II rush right for 4 yards gain to the FSU44 (#23 J.Holmes; #7 P.Jackson). (04:58) Shotgun #4 E.Garbers pass incomplete deep middle to #2 T.Mokiao-Atimalala thrown to FSU22 PENALTY FSU | X18 |
| 00 | 1 0044 | Roughing The Passer (#8 T.Nomura) 15 yards from FSU44 to FSU29, 1ST DOWN. NO PLAY. The previous play is under automatic review - "Targeting". PLAY STANDS. | XIU |
| 1-10 | FSU29 | (04:57) Shotgun #29 A.Frias II rush middle for 1 yard gain to the FSU28 (#8 T.Nomura; #3 A.Hamilton). | |
| | FSU28 | (04:10) #4 E.Garbers pass complete short right to #88 M.Matavao caught at FSU26, for 6 yards to the FSU22 (#8 | |
| 2-3 | 1 3020 | T.Nomura), out of bounds. | |
| | | (03:39) Timeout by FSU. | |
| 3-3 | FSU22 | (03:36) Shotgun #4 E.Garbers rush right for 7 yards gain to the FSU15 (#15 J.Neal), 1ST DOWN. | R19 |
| | FSU15 | (02:52) #29 A.Frias II rush left for 0 yards to the FSU15 (#32 D.Clark; #15 J.Neal). | |
| | FSU15 | (02:05) Shotgun #29 A.Frias II rush middle for 6 yards gain to the FSU09 (#0 K.Foreman). | |
| 3-4 | FSU09 | (01:58) Shotgun #4 E.Garbers pass complete short left to #3 K.Gilmer caught at FSU04, for 5 yards to the FSU04 (#3 | P20 |
| 1-G | FSU04 | A.Hamilton), out of bounds, 1ST DOWN. (01:52) Shotgun #29 A.Frias II rush middle for 1 yard gain to the FSU03 (#0 K.Foreman; #92 G.Lightfoot). | |
| 2-G | FSU03 | (01:49) Timeout by FSU. (01:47) Shotgun #29 A.Frias II rush middle for 1 yard gain to the FSU02 (#32 D.Clark; #9 M.Langley). | |
| 3-G | FSU02 | (01:44) Timeout by FSU. (01:42) #4 E.Garbers pass complete short middle to #7 J.Sturdivant caught at FSU00, for 2 yards to the FSU00 | |
| | | TOUCHDOWN, clock 01:38. | |
| | FSU03 | #94 M.Bhaghani kick attempt good (H: #45 C.Barry, LS: #50 S.Abdul-Wahab). | r |
| L | | Fresno St. 10, UCLA 20. | |
| | | 15 plays, 78 yards, 06:14 (01:38) #04 M Bhaghani kickoff 65 yarda to the ESU00. Toyobhack | |
| Free | no St. driv | (01:38) #94 M.Bhaghani kickoff 65 yards to the FSU00, Touchback. The starts at 01:38 | |
| | FSU25 | (01:37) No Huddle-Shotgun #1 M.Keene pass complete short right to #88 R.Anderson caught at FSU24, for 8 yards to the | |
| 2-2 | FSU33 | FSU33 (#49 C.Schwesinger). (01:17) No Huddle-Shotgun #1 M.Keene pass complete short middle to #26 B.Donelson caught at FSU37, for 8 yards to | P13 |
| 1-10 | FSU41 | the FSU41 (#17 J.Woods), 1ST DOWN. (01:04) No Huddle-Shotgun #1 M.Keene pass complete short left to #11 R.Sharpe caught at UCLA45, for 14 yards to the | P14 |
| | | UCLA45 (#49 C.Schwesinger), 1ST DOWN. (00:54) No Huddle-Shotgun #1 M.Keene pass incomplete short right to #18 J.Moss thrown to UCLA30. | |
| | | (00:47) No Huddle-Shotgun #1 M.Keene pass complete deep left to #0 M.Dalena caught at UCLA24, for 21 yards to the UCLA24 fumbled by #0 M.Dalena at UCLA24 forced by #11 R.Henderson recovered by FSU #0 M.Dalena at UCLA24, End Of Play, 1ST DOWN. | P15 |
| | | | |

POWERED BY **Senius sports**



1-10 UCLA24 (00:36) No Huddle-Shotgun #1 M.Keene pass incomplete, Spike. 2-10 UCLA24 (00:31) #46 D.Lynch field goal attempt from 42 yards GOOD (H: #41 N.Verdugo, LS: #52 W.Brown), clock 00:31. Fresno St. 13, UCLA 20.

7 plays, 51 yards, 01:07

(00:31) Timeout by UCL.

(00:31) #46 D.Lynch onside kickoff 17 yards to the UCLA48, out of bounds at UCLA48.

UCLA drive starts at 00:31 1-10 FSU47 (00:28) Kneel down by UCLA at FSU49 for loss of 2 yards.

1 plays, -2 yards, 00:31

| | | Time | | 1st D | owns | | Conve | rsions | | | |
|------------|-------|-------|---|-------|------|---|-------|--------|---------|-----------|-----------|
| Summary | Score | Poss | R | Р | Х | Т | 3rd | 4td | Rushing | Passing | Penalties |
| Fresno St. | 3 | 04:56 | 0 | 3 | 0 | 3 | 0-2 | 0-0 | 1-2 | 8-11-0-67 | 3-30 |
| UCLA | 7 | 10:04 | 1 | 4 | 1 | 6 | 3-4 | 0-0 | 10-30 | 8-11-0-67 | 1-5 |





| FOURTH QUARTER | | | | | | | I | SU | | | | UCLA | 1 | |
|------------------------|---------|--------|-----------|--------------|---------|-------------|----------------------------|-------|------|-------|-----|--------|------|------------|
| Score | | | | | | | | 3 | | | | 7 | | |
| FIRST DOWNS | | | | | | | | 3 | | | | 6 | | |
| RUSHES-YARDS (NE | T) | | | | | | | 1-2 | | | | 10-30 | | |
| PASSING YDS (NET) | | | | | | | | 67 | | | | 67 | | |
| Passes Cmp-Att-Int | | | 8-11-0 | | | | 8-11-0 | | | | | | | |
| TOTAL OFFENSE PL | AYS-YAF | | 1 | 12-69 | | | | 21-97 | | | | | | |
| Fumble Returns-Yards | | 0-0 | | | | 0-0 | | | | | | | | |
| Punt Returns-Yards | | | 0-0 | | | | 11 | | | | | | | |
| Kickoff Returns-Yards | | 0-0 | | | | 0-0 | | | | | | | | |
| Interception Returns-Y | | 0-0 | | | | 0-0 | | | | | | | | |
| Punts (Number-Avg) | 2-44.5 | | | | 1-61.0 | | | | | | | | | |
| Fumbles-Lost | | 1-0 | | | | 0-0 | | | | | | | | |
| Penalties-Yards | | | | | | | : | 3-30 | | | | 1-5 | | |
| Possession Time | 0 | 04:56 | | | | 10:04 | | | | | | | | |
| Third-Down Conversio | 0 | 0 of 2 | | | | 3 of 4 | | | | | | | | |
| Fourth-Down Conversi | ons | | | | | | 0 | of 0 | | | | 0 of 0 | 1 | |
| Red-Zone Scores-Cha | nces | | | | | | | 0-0 | | | | 1-1 | | |
| FRESNO ST. | | | | | | | UCLA | | | | | | | |
| Rushing | No. | Gain | Loss | Net T | D Lg | Avg | Rushing | No. | Gain | Loss | Net | TD | Lg | Av |
| Bryson Donelson | 1 | 2 | 0 | 2 (| 0 2 | 2.0 | Anthony Frias II | 7 | 16 | 0 | 16 | 0 | 6 | 2.3 |
| | | | | | | | Ethan Garbers | 2 | 16 | 0 | 16 | 0 | 9 | 8.0 |
| | | | | | | | TEAM | 1 | 0 | 2 | -2 | 0 | 0 | -2. |
| Passing | C-A- | l | Yds | TD L | ong | Sack | Passing | C-A- | I | Yds | TD | Long | J | Sack |
| Mikey Keene | 8-10- | 8-10-0 | | 0 | 21 | 0 | Ethan Garbers | 8-11- | 0 | 67 | 1 | 21 | | 0 |
| TEAM | 0-1-0 | 0-1-0 | | 0 | 0 | 0 | | | | | | | | |
| Receiving | TAR | No. | Yards | YAC | TD | Long | Receiving | TAR | No. | Yards | YA | C 1 | ГD | Long |
| Mac Dalena | 3 | 3 | 25 | 4 | 0 | 21 | Moliki Matavao | 3 | 2 | 15 | 11 | | 0 | 9 |
| Bryson Donelson | 2 | 2 | 14 | 15 | 0 | 8 | Kwazi Gilmer | 3 | 2 | 8 | 0 | | 0 | 5 |
| Raylen Sharpe | 2 | 1 | 14 | 0 | 0 | 14 | Logan Loya | 2 | 1 | 21 | 8 | | 0 | 21 |
| Richie Anderson | 1 | 1 | 8 | 9 | 0 | 8 | Anthony Frias II | 1 | 1 | 14 | 9 | | 0 | 14 |
| Punting | No. | Yds | Avg | Long | In20 | тв | Punting | No. | Yds | Avg | Lon | g | In20 | TE |
| Clay Lawrence | 2 | 89 | 44.5 | 49 | 1 | 0 | Brody Richter | 1 | 61 | 61.0 | 61 | - | 0 | 1 |
| Punt Returns | No. | | Yards | TD | I | ong | Punt Returns | No. | | Yards | Т | D | L | ong |
| | | | | | | <u> </u> | Logan Loya | 1 | | -1 | | 0 | | 0 |
| Kick Returns | No. | | Yards | TD | | ong | Kick Returns | No. | | Yards | | D | L | ong |
| Tackles | UA-A | 4 | Total | Total Sack | | TFL | Tackles | UA-A | | Total | s | Sacks | | TFL |
| Dean Clark | 1-3 | | 4 | 0. | | 0.0 | Carson Schwesinger | 4-1 | | 5 | | 0.0 | | 0.0 |
| Tuasivi Nomura | 2-2 | | 4 | 0. | | 0.0 | Kain Medrano | 2-1 | | 3 | | 0.0 | | 0.0 |
| Julian Neal | 2-1 3 | | | 0.0 | | 0.0 | Jalen Woods | 1-0 | | 1 | | 0.0 | | 0.0 |
| Korey Foreman | | | 3 | 0. | | 0.0 | Ramon Henderson | 1-0 | | 1 | 0.0 | | 0.0 | |
| Qtr Time Scoring I | | | 0 | 0. | • | 0.0 | Hamon Hondorooli | 10 | | | | 5.5 | | 0.0 V-⊢ |
| - | - | (ant 0 | vd pess f | rom #4 E 4 | Carbora | (#04 M Ph | aghani kick), 15-78, 06:14 | | | | | | | 0-7 |
| | | ノコロモン | VU 0355 T | 10111 #4 F (| JAIDers | 1#94 IVI BN | | | | | | | | 11-/ |

